

MATERIALS AND ACCESSORIES FOR ELEVATOR CAR INTERIORS

This catalog presents our full selection of elevator car interior materials and accessories

All the options included in our offering are designed to be both visually appealing and functional.

The materials and accessories presented in this catalog are available for KONE MonoSpace® 700 DX Marine and KONE MiniSpace™ DX Marine.

Wall finishes3Glass and mirror combinations4Standard mirrors5Door finishes5Floor finishes5Ceilings6Handrails7Skirting7Buffer rails7Digital info screen7Signalization8

Whatever type of vessel you're developing, we have a solution to fit your design, budget, and user requirements.



BUILD SMARTER

Take advantage of our new planning tools to help you save time, make the right decisions, and plan your elevator car interior down to the very last detail.



KONE CAR DESIGNER

Check out our themed design directions or create your own unique car interior by combining materials, lighting, and accessories, then bring your vision to life with 3D modeling.

KONE CAR DESIGNER MOBILE APP

Bring your elevator car designs to life with immersive virtual, mixed, and augmented reality experiences to use in client showcases.

TRY OUR PLANNING TOOLS

cardesigner.kone.com/#/marine



ATTRACTIVE, DURABLE WALL FINISHES

Our specialized anti-stain, anti-fingerprint coating helps keep colored stainless steel surfaces looking as good as new by preventing staining and making fingerprints less visible.

STEEL **BRUSHED STAINLESS STEEL**



TEXTURED STAINLESS STEEL





Scottish Quad Flemish Linen

ZINC COATED AND PAINTED STEEL



Local paint Black or decorative panels

BRUSHED STAINLESS STEEL





CB CG
Carbon Black Copper Gold

(Anti-fingerprint) (Anti-fingerprint)

ECO-ETCHED STAINLESS STEEL



MIRROR-POLISHED STAINLESS STEEL



SATIN STAINLESS STEEL



Satin Steel (Anti-fingerprint)

Price and availability to be checked with KONE local sales




Our modern laminate finishes for marine applications are developed by renowned suppliers and are all available as IMO/MED certified.

LAMINATE

STANDARD LAMINATE



WOOD-LIKE LAMINATE

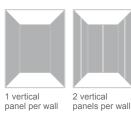


STONE-LOOK LAMINATE



L241 * Cool Gray Warm Brown

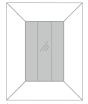




DECORATIVE GLASS AND MIRROR COMBINATIONS

Complement your car design with decorative glass and mirror elements, including solid colors, digitally printed graphics, and colored mirrors.

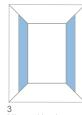




Full-glazed back wall

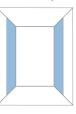
Full-mirror

back wall




(walls B and D)

Mirrored back



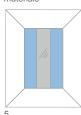
corners






Mirrored back corners, glazed back wall



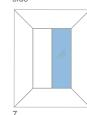


Centered full-height glazing



Centered full-height mirror

New mirror position in corner of back wall (C) on COP



Offset mirror



PAINTED GLASS



Satin Bronze



GP2 Satin Silver

DIGITALLY PRINTED GLASS





Spring Yellow Trusted Blue



Carbon Black





Light Silver





TRANSPARENT GLASS



Decorative glass imposes some limitations on ceiling design and accessibility compliance.

* Only available with fully transparent back wall; cannot be combined with mirror options.

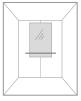




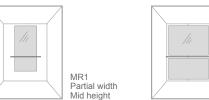
STANDARD MIRRORS

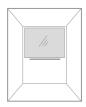
Mirrors are a great way to adding a feeling of space and reflect to the key design elements inside the car (clear mirror available, for GM1 or GM2 tinted glass materials please contact local KONE sales).



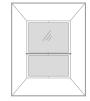


MR1 Partial width Partial height





MR1 Full width Partial height



MR1 Full width

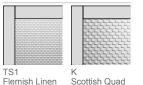
DOOR FINISHES (KES 800)

Create a seamless look and feel by matching the elevator door finish with the car interior and landing entrances.

BRUSHED STAINLESS STEEL



TEXTURED STEEL



STEEL Local paint or decorative

ZINC-COATED

MIRROR POLISHED STAINLESS STEEL



Murano Mirror

PAINTED

STEEL

Free RAL

choice

ECO-ETCHED





GLASS

FLOORS

There are several flooring options to choose from, including composite stone for longlasting durability even under heavy use.

COMPOSITE STONE / CERAMIC



RUBBER



STEEL



LOCAL **FLOORING**



Raw surface for local finishing

STAINLESS STEEL



P Premium

CEILINGS

Our extensive range of ceilings is complemented by attractive lighting suitable for different environments.

STANDARD CEILINGS



CL80 Cottongrass White (P63) Finish: Asturias Satin (F) Lighting: LED spots



Finish: Asturias Satin (F) Carbon Black(CB) Lighting: LED spots (black)



Finish: Cottongrass White (P63) Asturias Satin (F) Murano Mirror (H) Directed LED spots Colored spot reflector in white, yellow, or blue



CL96 Cottongrass White (P63) Finish: Asturias Satin (F) Lighting: LED PCB

PREMIUM SUSPENDED CEILINGS



CL109 Cottongrass White (P63) Asturias Satin (F) Lighting: LED PCB



CL182

Finish:

Cottongrass White (P63) Asturias Satin (F) Murano Mirror (H) Shangri-La Gold (SS1) Carbon Black (CB) Lighting: LED spots & LED bar



CL195 Finish: Cottongrass White (P63) 3D design ceiling LED spots & LED bar



CL196 Cottongrass White (P63) Asturias Satin (F) Murano Mirror (H) Carbon Black (CB) Lighting: LED spots & LED bar

INTEGRATED CEILINGS



Finish: Cottongrass White (P63) Asturias Satin (F)

FINISHES



Cottongrass Painted Steel




Murano Mirror Asturias Satin Brushed Polished Stainless Steel Stainless Steel



CB Carbon Black Brushed Stainless Steel (Anti-fingerprint)



SS1 Shangri-La Gold



ACCESSORIES

Add the finishing touches with our wide range of accessories, including handrails with an anti-microbial coating that improve elevator hygiene by helping to prevent the spread of germs.

HANDRAILS





F, SS1, P70, EN81-70 compliant



HR81-HR81TR F. SS1. P70



H64 and HR81 available in continuous version (HR64TR and HR81TR)

FINISHES







Stainless Steel

Powder Coated Brushed (Anti-fingerprint, Anti-microbial, Anti-microscratch)

DIGITAL INFO SCREENS

Our 15.6" InfoScreen is suitable for information sharing and advertising on board vessels via LAN based content management system.



InfoScreen Premium 15.6" display Dimensions 390 x 238 x 28 mm Surface mounted Aspect ratio 16:9

Additional features may be available. Contact your sales representative for more information.

BUFFER RAILS

WDO - Blackened Oak with

brushed stainless steel fixings



TS - Flemish Linen



L236 - Natural Oak



L239 - Blackened Oak

SKIRTING



F - Asturias Satin A - Acid Proof



SS1 - Shangri-La Gold

P





CB - Carbon Black (Anti-fingerprint)





KSS D – DESIGN FREEDOM AT ITS BEST

The KSS D series is a modern signalization series with stainless steel or colored polycarbonate faceplates and surface-mounted landing devices.

CAR OPERATING PANEL (COP)

Flush mounted

Faceplate finishings: Scratch-resistant hard-coated

polycarbonate, printed from back side. Stainless steel with semitransparent brushed polycarbonate lens.

Frame finishings: Asturias Satin (F)

Murano Mirror (H) Carbon Black (BM)

Displays: Scrolling dot matrix (amber or white)

LANDING DEVICES

Surface mounted







KSI D43

Horizontal or vertical

FACEPLATE FINISHES





0





KSS 670 – A GREAT ALL-ROUNDER

KSS 670 is a versatile stainless steel signalization series for passenger and service elevators on board vessels. It is available in both full and partial-height configurations with a wide range of button alternatives (round, square, flush or surface mounted).

CAR OPERATING PANEL (COP)

Faceplate finishings: Brushed Stainless Steel (F) Brushed Gold (HTIN)

Displays: Full graphic LCD KSC687 Scrolling dot matrix KSC683 (amber or white)

LANDING DEVICES



@ Z #

KSC 683 Full/Partial height

KSC 687

Full/Partial height Flush mounted









KSL 672 Simplex

KSL 672

FACEPLATE FINISHES







Asturias Satin Murano Mirror Brushed Stainless



Vegas Gold Polished Stainless Polished Steel

KSL 670 KSL 690

KSS 140 - READY FOR ANYTHING

KSS 140 is a signalisation series for tough environments, fulfilling landbase vandal resistance requirements. It is suitable for service and cargo lifts.

4 MO 19.0

CAR OPERATING PANEL (COP)

Faceplate finishings: Asturias Satin Brushed Stainless Steel (F) Scottish Quad Textured Stainless Steel (K)

Displays: Scrolling dot matrix (amber)

LANDING DEVICES





KSC 143PH, Partial height KSC 143FH, Full height

FACEPLATE FINISHES

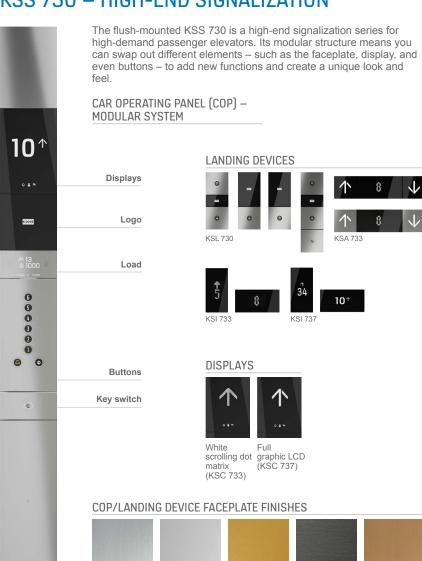


Asturias Satin **Brushed Stainless**

Scottish Quad



KSS 730 - HIGH-END SIGNALIZATION



KSC 733 Full height KSC 737 Full height

Asturias Satin

H/MP1 Murano Mirror

SS2/MP2 Vegas Gold Brushed Stainless Polished Stainless Polished Steel

Carbon Black Brushed Stainless (Anti-fingerprint)

Copper Gold Brushed Stainless (Anti-fingerprint)

KSS 800 – AN EFFORTLESS ELEVATOR EXPERIENCE

KSS 800 is our standard signalization series for destination control systems and is available with stainless steel finishing (KSC833) or a black polycarbonate faceplate (KSC863).

CAR OPERATING PANEL (COP)



0 0 0 8

KSC 833

KSC 863

Displays

Scrolling dot matrix

LED color White

COP buttons

Hidden keypad, standard Hidden keypad, configurable Function buttons according to COP type

DESTINATION OPERATING PANEL (DOP)



KSP 833





FINISHES FOR COP



Asturias Satin Brushed Stainless



41 Carbon Black Polycarbonate

DESTINATION OPERATING PANEL (DOP)







ELEVATOR IDENTIFIERS (EID)



Surface mounted

DESTINATION INDICATOR AT LANDING (DIN L)

















KSO 857 Black anodized frame

KSS 988 – LUXURY AND CONVENIENCE

KSS 988, our top-of-the-range signalization, includes a touchscreen COP with a large display and landing call stations with touch or gesture-sensitive operation to add the finishing touch to your luxury vessel interior. KSS 988 is compatible with both conventional and destination control systems.

CAR OPERATING PANEL (COP)

Faceplate finishings: Brushed Stainless Steel (F)

Displays: Full graphic LCD/TFT Screen resolution 1920x1080 pixels



Asturias Satin Brushed Stainless

LANDING CALL STATION



Gesture LCS



KSC 988 Touch COP



KONE provides innovative and eco-efficient solutions for elevators, escalators, automatic building doors, and the systems that integrate them with today's intelligent buildings.

We support our customers every step of the way; from design, manufacturing, and installation to maintenance and modernization. KONE is a global leader in helping our customers manage the smooth flow of people and goods throughout their buildings and vessels.

Our commitment to customers is present in all KONE solutions. This makes us a reliable partner throughout the life cycle of the building. We challenge the conventional wisdom of the industry. We are fast, flexible, and we have a well-deserved reputation as a technology leader, with such innovations as KONE MonoSpace® DX, KONE NanoSpace™, and KONE UltraRope®.

KONE employs close to 57,000 dedicated experts to serve you globally and locally.

KONE ELEVATORS LTD

Head office and sales, Europe Hissikatu 3 FI-05830 Hyvinkää Finland Tel. +358 (0)204 751

www.kone-marine.com

This publication is for general informational purposes only and we reserve the right at any time to alter the product design and specifications. No statement this publication contains shall be construed as a warranty or condition, express or implied, as to any product, its fitness for any particular purpose, merchantability, quality or representation of the terms of any purchase agreement. Minor differences between printed and actual colors may exist. KONE MonoSpace® DX, KONE EcoDisc®, KONE Care® and People Flow® are registered trademarks of KONE Corporation. Copyright © 2022 KONE Corporation.